

Chicken King

32663 Grand River Ave Farmington, Michigan 48336

Property Highlights

- Price Reduced!
- Currently Operating as Chicken King, Purchase of Existing Business Possible Along with Real Estate (Operating Statements Available Upon Request)
- Turnkey Restaurant with all F, F & E Available
- Prime Owner/User Opportunity
- High Visibility on Grand River
- Close Proximity to the Historic Downtown Farmington Shopping District
- Asking Price: \$825,000
- *Please Do Not Discuss Sale with Current Employees*



For more information

Carrie Weiss

O: 248 351 6328 weiss@farbman.com





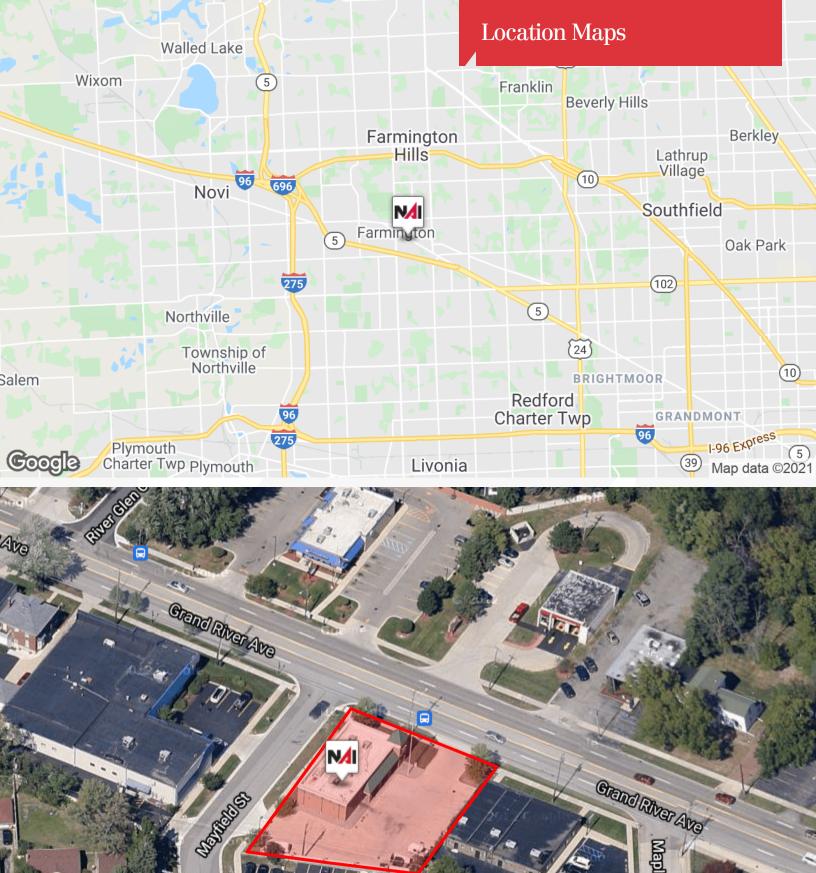












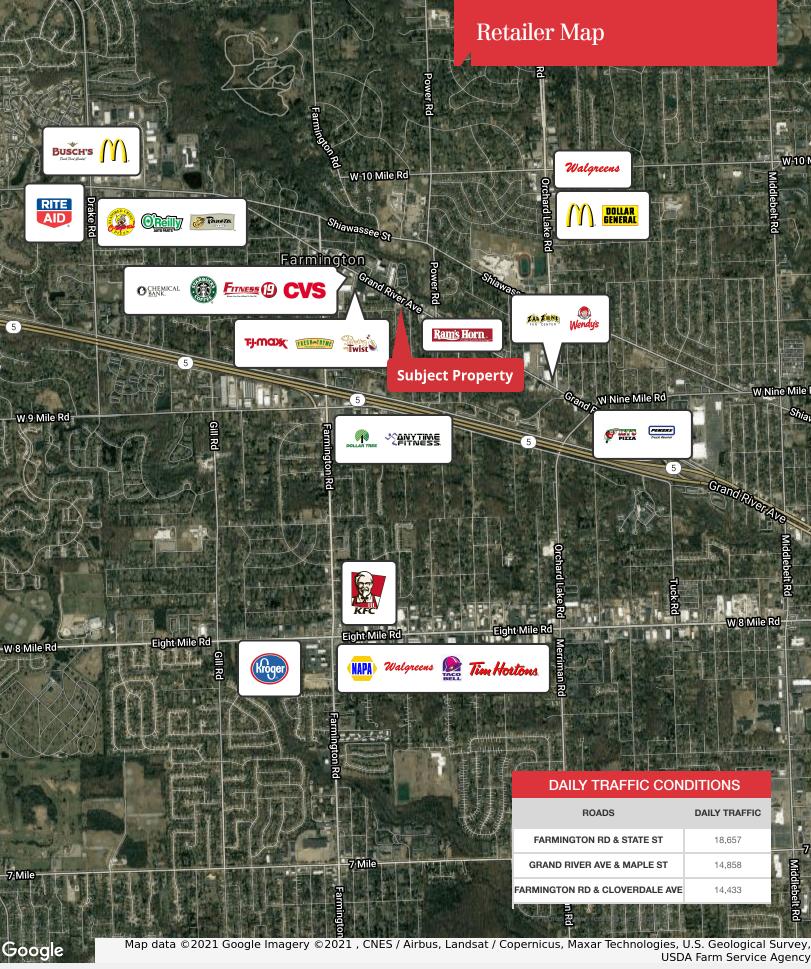


Slocum Dr

Google

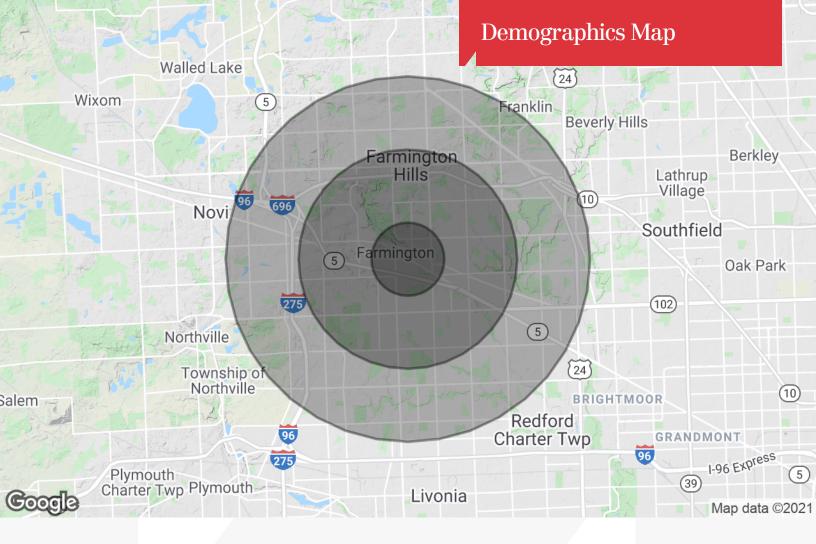


Map data ©2021 Imagery ©2021 , Maxar Technologies, U.S. Geological Survey









Population	1 Mile	3 Miles	5 Miles	
TOTAL POPULATION	8,966	76,488	203,346	
MEDIAN AGE	44.0	41.0	42.3	
MEDIAN AGE (MALE)	42.2	39.5	41.0	
MEDIAN AGE (FEMALE)	45.0	42.2	43.3	
Households & Income	1 Mile	3 Miles	5 Miles	
TOTAL HOUSEHOLDS	4,007	32,932	83,381	
# OF PERSONS PER HH	2.2	2.3	2.4	
AVERAGE HH INCOME	\$78,294	\$79,638	\$85,755	
AVERAGE HOUSE VALUE	\$293,416	\$246,762	\$243,685	
Race	1 Mile	3 Miles	5 Miles	
Race % WHITE	1 Mile 87.4%	3 Miles 75.7%	5 Miles 77.5%	
% WHITE	87.4%	75.7%	77.5%	
% WHITE % BLACK	87.4% 8.0%	75.7% 12.0%	77.5% 13.3%	
% WHITE % BLACK % ASIAN	87.4% 8.0% 4.4%	75.7% 12.0% 11.8%	77.5% 13.3% 8.6%	
% WHITE % BLACK % ASIAN % HAWAIIAN	87.4% 8.0% 4.4% 0.0%	75.7% 12.0% 11.8% 0.0%	77.5% 13.3% 8.6% 0.1%	
% WHITE% BLACK% ASIAN% HAWAIIAN% INDIAN	87.4% 8.0% 4.4% 0.0% 0.1%	75.7% 12.0% 11.8% 0.0% 0.2%	77.5% 13.3% 8.6% 0.1% 0.2%	

^{*} Demographic data derived from 2010 US Census



